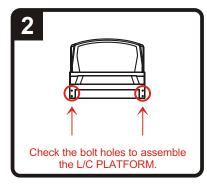
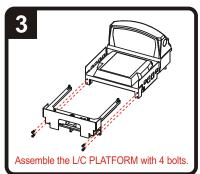
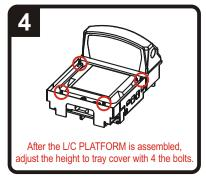
PDS II (METRO LOGIC)

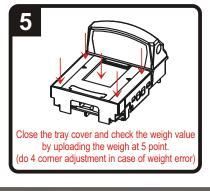
L/C PLATFORM ASSEMBLE MANUAL













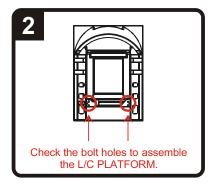


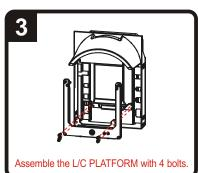
- 1. Never disassemble, repair or retrofit the product.
- 2. Check the weighing error anytime for the accurate weighing.
- 3. Avoid any sudden shock to the product.
- 4. Use the product by connecting CAS PDI Indicator.

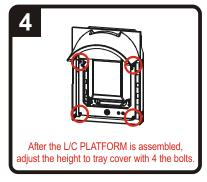
PDS II (DATA LOGIC)

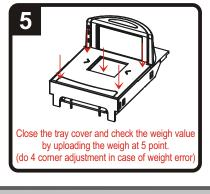
L/C PLATFORM ASSEMBLE MANUAL

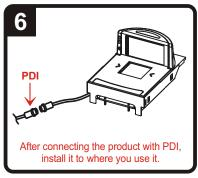














- 1. Never disassemble, repair or retrofit the product.
- 2. Check the weighing error anytime for the accurate weighing.
- 3. Avoid any sudden shock to the product.
- 4. Use the product by connecting CAS PDI Indicator.